D.A.V PUBLIC SCHOOL DWARKA SUMMER VACATION HOLIDAY HOMEWORK FOR PRE-SCHOOL SESSION – 2015 -16

Name :Roll No :



HEY KIDS! HAVE A HAPPY, HAPPENING SUMMERBREAK! !

D .A. V PUBLIC SCHOOL DWARKA SUMMER VACATION HOLIDAY HOMEWORK FOR PRE-SCHOOL(2015-16)

Holidays are lot of fun With all good and exciting things to come Listening to stories of fairies land Enjoying the hills and beach sand Let's get close to birds and trees And appreciate nature 's beauties Let's keep our spirit's high Let's rise and touch the sky.

Dear Parents

It's summer time again, full of fun and frolic. A break eagerly awaited by our little ones when they weave joyous memories in close association with their family and surroundings, free from rules and schedules of the school.

To give wings to the imagination of our young learners and to channelize their energies constructively, we have designed the worksheets which will engage them in fun filled learning.


You are requested to utilize this invaluable time with your child in building a long lasting bond . Tell rhymes and bed time stories to your child daily . Under your guidance , kindly ensure that your child:

- Completes the worksheets independently.
- Converses in English.
- Practises reading and writing.
- Helps you in doing basic activities of the house like keeping the things at proper place, arranging the book shelf , laying the dining table etc


Project :

Prepare a flash card (size 6"6") according to your roll number below:


Roll No 1 to 10	: Any one fruit.
Roll No 11 to 20	: Any one vegetable.
Roll No 21 to 30	: Any one animal.
Roll No 31 to 40	: Any one shape.
Roll No 41 to 45	: Any one means of transport.



DO TEARING AND PASTING WITH COLOURED GLAZE PAPER IN THE FISH .




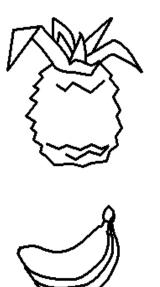
Follow the numbers from 1 to 10 to lead the baby to his blanket.

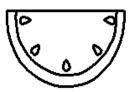


MATCH THE ONES THAT LOOK ALIKE .


.












DAV PUBLIC SCHOOL , DWARKA

DECORATE THE STARS WITH GLITTERS, BUTTONS, WOOL ETC .

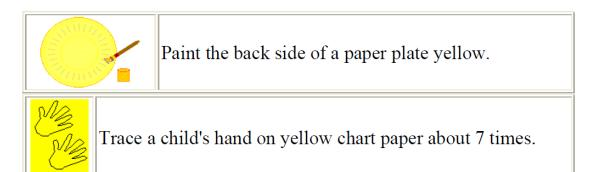


Sun Paper Plate Craft



This is a simple craft made from a paper plate and a child's handprint cutouts.

- WHAT WILL YOU NEED
- A paper plate
- Yellow chart paper
- Scissors
- Glue (or a stapler)
- Crayons, paint or markers



Cut out the tracings.

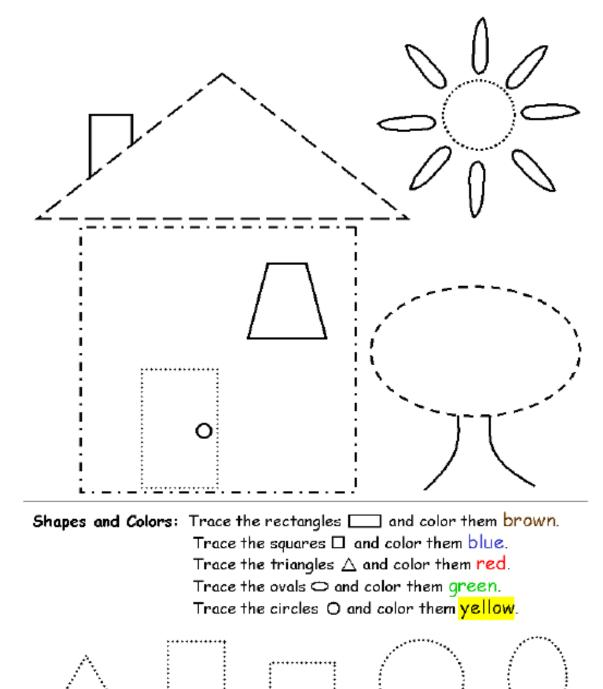


Glue or staple the handprint tracings to the paper plate - the fingers are the sun's rays.



Colour in the sun, drawing a mouth, eyes and a nose. Kindly mention your child's name at the back of the craft.

JOIN THE DOTS AND COLOUR THE PICTURE .



DAV PUBLIC SCHOOL, DWARKA